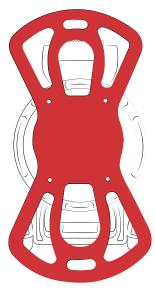


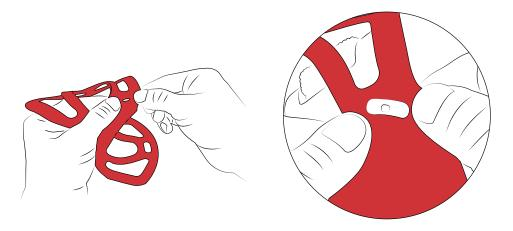




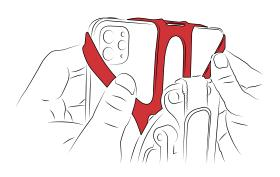
Align (B) Tether with (A) RAM® Universal Hand-Stand™. The narrow ends must face top & bottom, and the larger ends must be side to side.

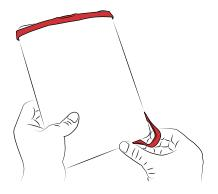


Stretch the small holes on (B) Tether and wrap around each of the four hooks on the (A) RAM[®] Universal Hand-Stand[™].



Wrap each of the four corners of (B) Tether around your tablet. Make minor adjustments to allow necessary access to camera, buttons and ports.





RPR-INS-HS1



Safety Precaution

Do not install this product near or over an airbag deployment area or in a location that obstructs the driver's vision or interferes with vehicle operation. National Products, Inc does not assume responsibility or liability for any such personal injury, death or property damage.